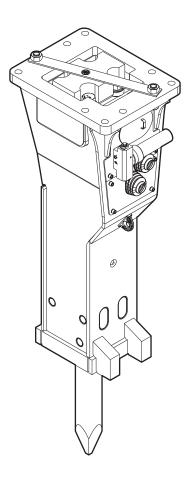
Spare parts list Hydraulic breakers

MB 1200 s/n DEQ171128 -





General information

This spare parts list applies to the following:

Part number	Description
3363120023	Hydraulic breaker MB 1200
3363124765	Hydraulic breaker MB 1200 with HATCON

Use only authorized parts. Any damage or malfunction caused by the use of unauthorized parts is not covered by Warranty or Product Liability. Any unauthorized use or copying of the contents or any part thereof is prohibited. This applies in particular to trademarks, model denominations, part numbers, and drawings.

Instructions for use

This spare parts list contains no safety regulations and is merely intended to assist in the ordering of spare parts.

For information about operating, servicing, or repairing, the relevant Safety and operating instructions must be consulted at all costs.

Please observe the safety instructions listed in the relevant Safety and operating instructions!

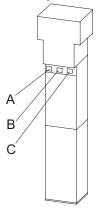
Instructions for ordering

It is essential to indicate the serial number of the hydraulic attachment when ordering spare parts!

Please note the full identification number of your hydraulic attachment. The code can be found on the cylinder.

Determine the quantity of individual parts which are required and need to be ordered. The order must indicate the following details:

- full identification code of the hydraulic attachment
- required quantity
- part number
- description



- A. Cylinder number
- B. Type
- C. Serial number

Service, repair and wear part kits

Label kit	1
Kit list	3

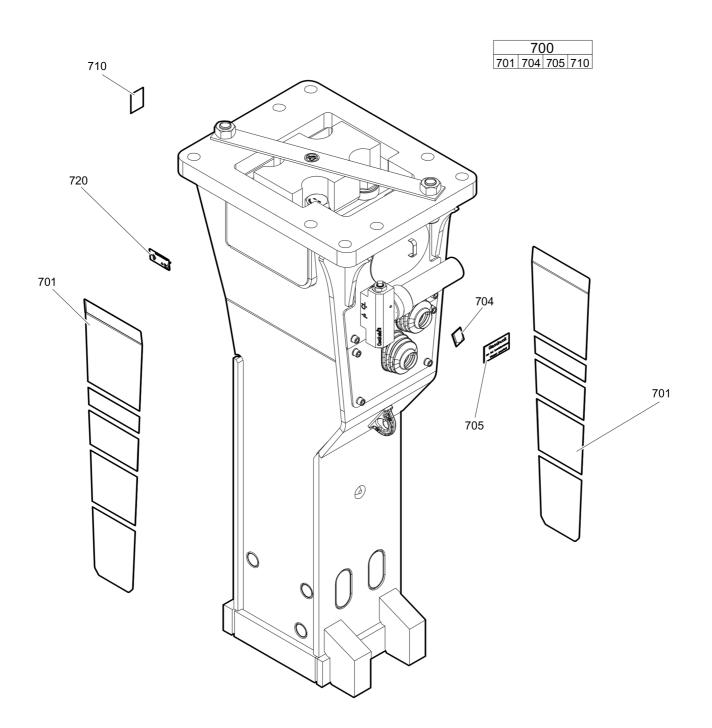
Mechanical

6
9
1
3
5
7
9
1
3
6

Options / accessories

Hydraulic hoses	28
Optional equipment	31
Working tools ClassicLine	33
Working tools ProLine	35

Service, repair and wear part kits Label kit



Refer to the DocMine web page for most up-to-date information. The printed information might be outdated. Mon Mar 09 12:34:56 UTC 2020 DocMine

MB 1200 s/n DEQ171128 -

Item	Part No.	Name	Qty	L
700(701-710)	3363121164	Label kit	1	
701		Label "MB 1200 Epiroc"	2	
704		Label - Lubricating symbol	1	
705		Label - Gas pressure	2	
710		Sound power label	1	
720		Name plate - Consult the authorized Customer Center/Dealer in your area.	1	

Service, repair and wear part kits Kit list

NO EXPLODED VIEW AVAILABLE FOR THIS BOM

Refer to the DocMine web page for most up-to-date information. The printed information might be outdated. Mon Mar 09 12:34:57 UTC 2020

Item	Part No.	Name	Qty	L
кіт	3363116188	Seal kit	1	
120	3363066653	O-ring	1	
122	3363066654	Seal	1	
123	3363034029	Seal	2	
124	3363034033	O-ring	2	
182	3360478426	Threaded plug	1	
183	3360175125	O-ring	1	
303	3360314495	O-ring	2	
305	3363066656	Wiper	1	
315	3360478171	O-ring	1	
325	3363110075	Seal	2	
396	3360314551	O-ring	2	
602	3363083245	O-ring	1	
кіт	3363121163	Plastic parts kit	1	
2	3363033957	Elastic pad	1	
3	3361847685	Shock absorber	2	
4	3363118296	Guide plate	2	
6	3363115969	Guide plate	1	
7	3363114321	Guide plate	2	
кіт	3363094349	Tensioning bolt kit	1	А
191		Tensioning bolt	2	
192	3363093647	Washer	2	
487	3363031774	Threaded insert	2	
кіт	3363121166	Noise protection kit	1	
31	3362267897	Plug	10	
32	3363086011	Plug	2	
35	3363118186	Bellows	2	
36	3363092697	Cover	1	
39	3362267893	Plug	1	
кіт	3363094369	Lower breaker part kit (steel)	1	
401	3360993029	Retainer bar	2	
402	3362261850	Bolt	2	
403	3362262925	Plug	4	
482	3363069073	Impact ring	1	
483	3363069353	Wear bush	1	
484	3363088669	Wear bush (steel)	1	
485	3362261850	Bolt	2	

Refer to the DocMine web page for most up-to-date information. The printed information might be outdated. Mon Mar 09 12:34:57 UTC 2020

MB 1200 s/n DEQ171128 -

Item	Part No.	Name	Qty	L
486	3361854363	Locking bush	4	
-	3315038100	Bio chisel paste cartridge, 12 x 400 g (0.88 lbs)	1	
-	3363068255	Test gauge lower wear bush	1	

Comments for Page: Kit list

A | You need Anti-Seize agent when fitting tensioning bolts. You have to order it separately.

Anti-seize 120 g, part number 3363094300

Or buy it locally according to the following specification:

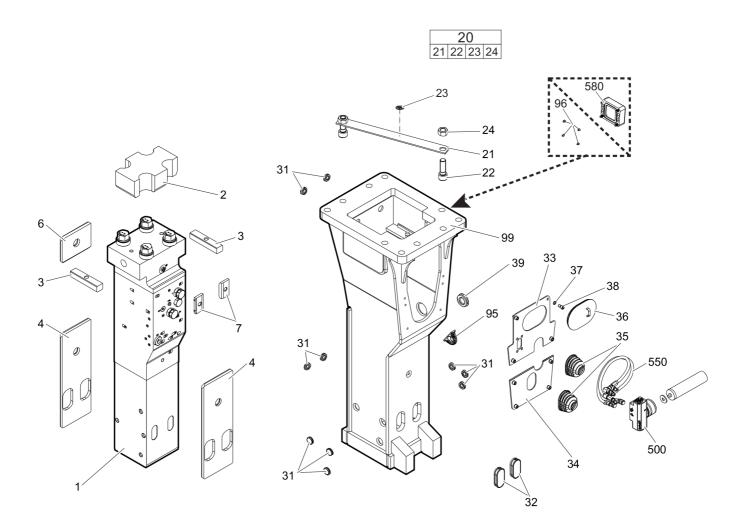
coefficient of friction 0.14 μ

coefficient of friction thread 0.13 μ

coefficient of friction on upside down 0.15 μ

This page intentionally left blank

Mechanical Hydraulic breaker



Item	Part No.	Name	Qty	L
1		Percussion unit	1	А
2	3363033957	Elastic pad	1	
3	3361847685	Shock absorber	2	
4	3363118296	Guide plate	2	
6	3363115969	Guide plate	1	
7	3363114321	Guide plate	2	
20(21-24)	3363083416	Transport safety device complete	1	
21		Transport safety device	1	
22	3360026883	Allen screw	2	
23	3363091872	Label transport safety device	1	
24	3360103254	Nut	2	
31	3362267897	Plug	10	
32	3363086011	Plug	2	
33	3363120018	Plate	1	
34	3363120019	Plate	1	
35	3363118186	Bellows	2	
36	3363092697	Cover	1	
37	3361850596	Pair of lock washers	8	
38	3362328480	Allen screw	8	
39	3362267893	Plug	1	
95	3363111993	Lifting eye	1	В
96	3315439145	Protective plug HATCON	4	с
99	3363120021	Breaker box	1	D
500	3363067123	Automatic lubrication system	1	E
550		Connecting kit for automatic lubrication system	1	А
580	3315439180	HATCON	1	F

Comments for Page: Hydraulic breaker

A | see separate chapter

B | professional welding process necessary

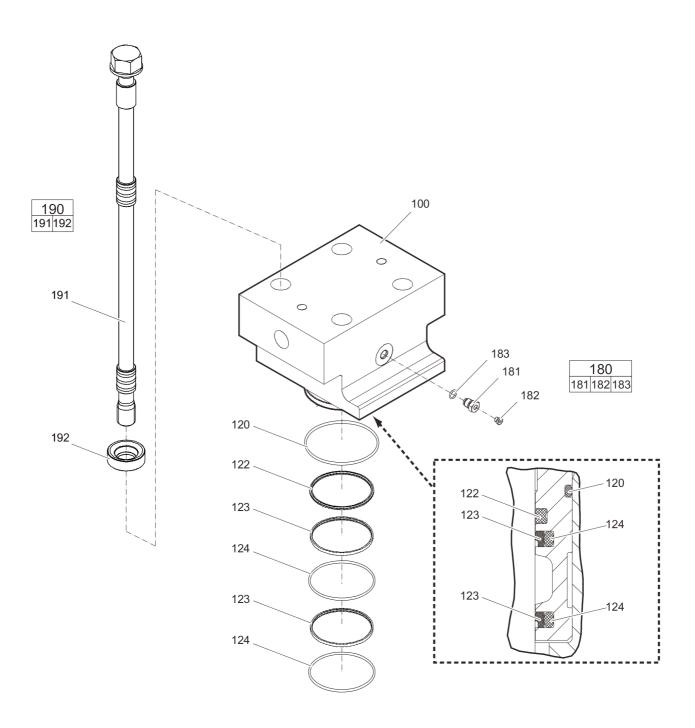
C | only for hydraulic breakers without HATCON

D | with item 95 and 96

E | HD version see chapter Optional parts

F | only for hydraulic breakers with HATCON / see separate chapter

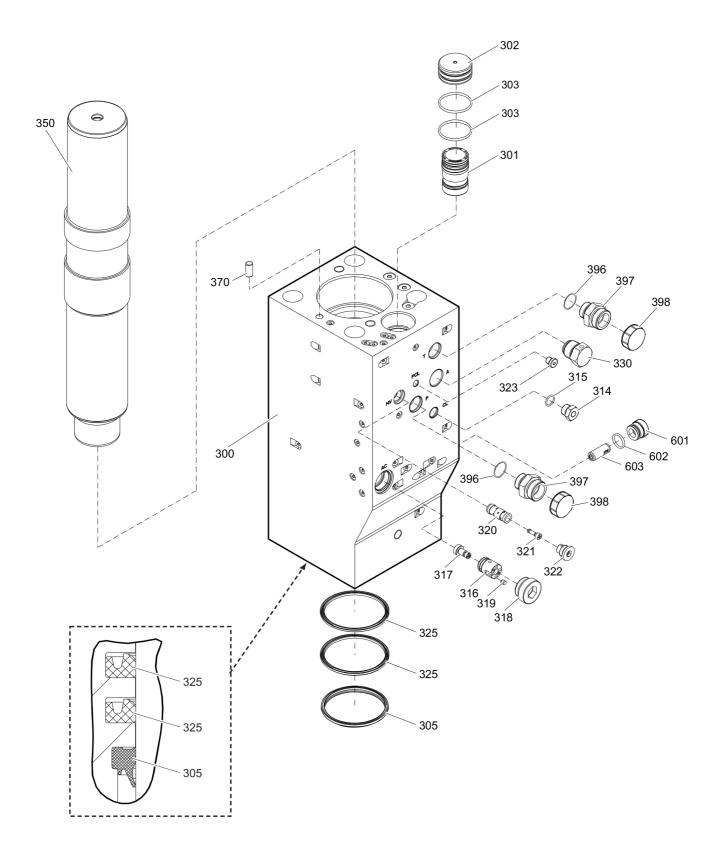
Refer to the DocMine web page for most up-to-date information. The printed information might be outdated. Mon Mar 09 12:34:57 UTC 2020 Mechanical Percussion unit part 1: cylinder cover



Refer to the DocMine web page for most up-to-date information. The printed information might be outdated. Mon Mar 09 12:34:58 UTC 2020 DocMine

Item	Part No.	Name	Qty	L
100	3363033753	Cylinder cover	1	
120	3363066653	O-ring	1	
122	3363066654	Seal	1	
123	3363034029	Seal	2	
124	3363034033	O-ring	2	
180(181-183)	3363087286	Filling valve complete	1	
181		Filling valve	1	
182	3360478426	Threaded plug	1	
183	3360175125	O-ring	1	
190(191-192)	3363087908	Tensioning bolt complete	4	
191		Tensioning bolt	1	
192	3363093647	Washer	1	

Mechanical Percussion unit part 2: cylinder



Refer to the DocMine web page for most up-to-date information. The printed information might be outdated. Mon Mar 09 12:34:58 UTC 2020

Item	Part No.	Name	Qty	L
300	3363119814	Cylinder	1	А
301	3363033751	Main control valve	1	
302	3363119841	Cover	1	
303	3360314495	O-ring	2	
305	3363066656	Wiper	1	
314	3361854657	Connecting screw	1	
315	3360478171	O-ring	1	
316	3363067803	Valve bushing	1	в
317	3363067805	Valve piston	1	в
318	3363069501	Threaded plug	1	
319	3363066197	Pin	1	в
320	3363033059	Valve housing	1	в
321	3363105305	Valve piston	1	в
322	3363033749	Threaded plug	1	
323	3363066963	Plug, M14 x 1.5 mm	1	
325	3363110075	Seal	2	
330	3361854511	Non-return valve	1	
350	3363086279	Percussion piston	1	
370	3360106784	Parallel pin 14X28	1	
396	3360314551	O-ring	2	
397	3360995665	Fitting	2	с
398	3361353488	Protective cap	2	
601	3363082593	Plug	1	
602	3363083245	O-ring	1	
603	3363082505	Valve	1	D

Comments for Page: Percussion unit part 2: cylinder

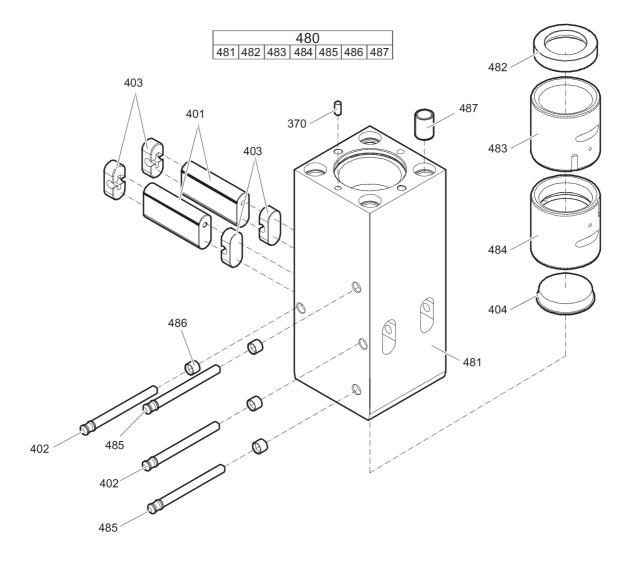
(L)OCAL REMARKS

A | with items 601 - 603

B | AutoControl

- C | with item 396
- D | StartSelect

Mechanical Percussion unit part 3: lower breaker part



Refer to the DocMine web page for most up-to-date information. The printed information might be outdated. Mon Mar 09 12:34:59 UTC 2020

DocMine

Item	Part No.	Name	Qty	L
370	3360106784	Parallel pin 14X28	1	
401	3360993029	Retainer bar	2	
402	3362261850	Bolt	2	
403	3362262925	Plug	4	
404	3363031715	Protective cap	1	
480(481-487)	3363089505	Lower breaker part complete	1	А
481		Lower breaker part	1	
482	3363069073	Impact ring	1	
483	3363069353	Wear bush	1	
484	3363088669	Wear bush (steel)	1	в
485	3362261850	Bolt	2	
486	3361854363	Locking bush	4	
487	3363031774	Threaded insert	4	

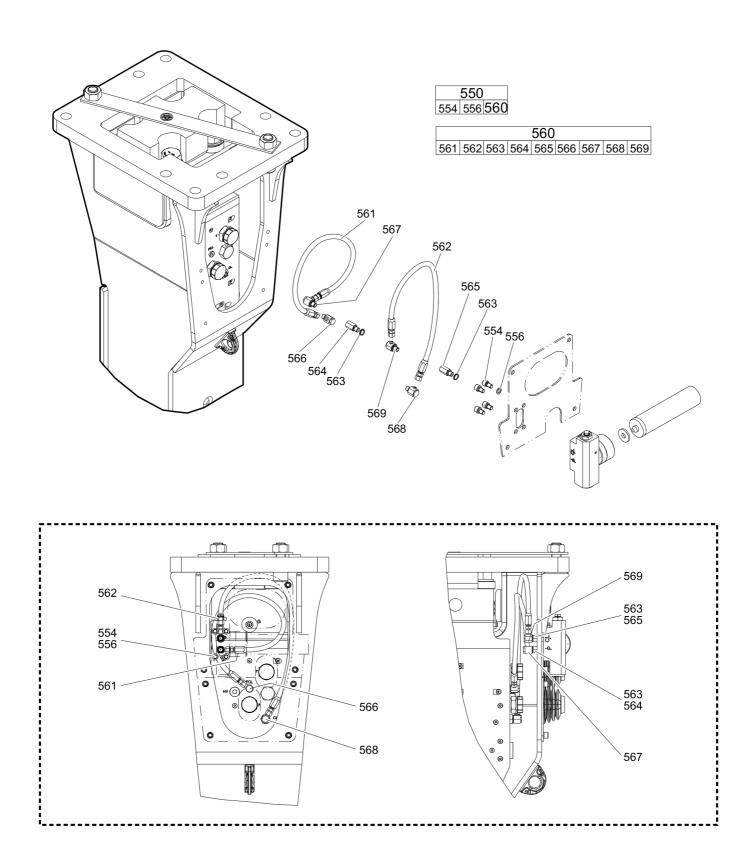
Comments for Page: Percussion unit part 3: lower breaker part

(L)OCAL REMARKS

A | Note: When ordering a lower breaker part for DustProtector version it is imperative to order additionally the base for wiper (item 18) and the wiper (item 19).

B | bronze see chapter Optional parts

Mechanical Connecting kit for automatc lubrication system



Refer to the DocMine web page for most up-to-date information. The printed information might be outdated. Mon Mar 09 12:34:59 UTC 2020

DocMine

Item	Part No.	Name	Qty	L
550(551-560)		Connecting kit for automatic lubrication system	1	
554	3362328480	Allen screw	4	А
556	3361850596	Pair of lock washers	4	
560(561-569)	3363121796	Connecting kit for automatic lubrication system	1	в
561	3363087394	Hydraulic hose	1	с
562	3363087393	Hydraulic hose	1	D
563	3363066951	Seal	2	
564	3363068745	Adapter	1	А
565	3363066887	Adapter	1	А
566	3363066234	Fitting	1	А
567	3363066234	Fitting	1	А
568	3363066233	Fitting	1	А
569	3363066233	Fitting	1	А

Comments for Page: Connecting kit for automatc lubrication system

(L)OCAL REMARKS

A | secure with Loctite 243

B | without fastening elements

C | Oil line

secure with Loctite 243

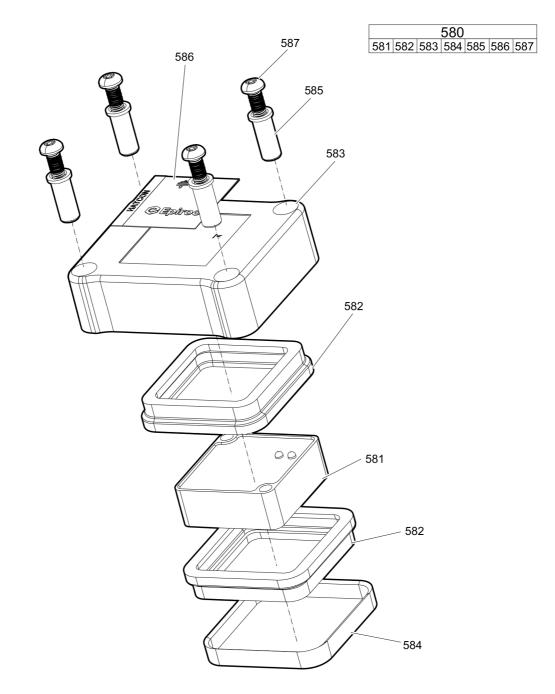
Route the hydraulic hoses as shown on the drawing. It must be ensured that the hydraulic hoses can move freely and are not in contact at any point.

D | Grease line

secure with Loctite 243

Route the hydraulic hoses as shown on the drawing. It must be ensured that the hydraulic hoses can move freely and are not in contact at any point.

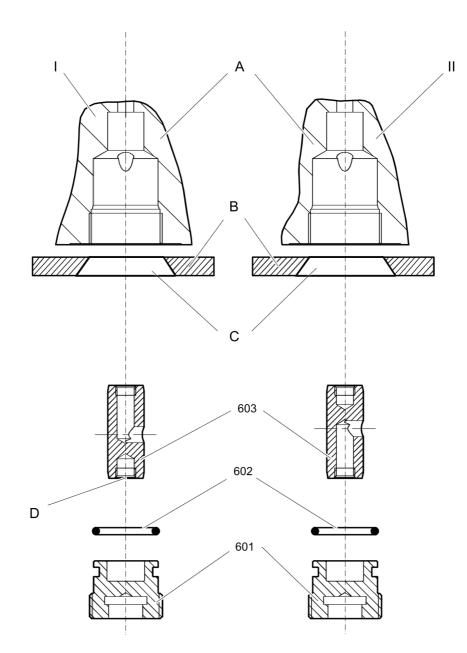
Mechanical HATCON



Refer to the DocMine web page for most up-to-date information. The printed information might be outdated. Mon Mar 09 12:35:00 UTC 2020

Item	Part No.	Name	Qty	L
580(581-587)	3315439180	HATCON	1	
581		Tracking module HATCON	1	
582	3315439130	Damper HATCON	2	
583	3315439110	Housing type 1 HATCON	1	
584	3315439140	Lock ring HATCON	1	
585	3315439120	Sleeve HATCON	4	
586	3315439100	Product label HATCON	1	
587	3315442600	Screw HATCON	4	

Mechanical StartSelect - AutoStart or AutoStop



Refer to the DocMine web page for most up-to-date information. The printed information might be outdated. Mon Mar 09 12:35:00 UTC 2020 DocMine

MB 1200 s/n DEQ171128 -

Item	Part No.	Name	Qty	L
601	3363082593	Plug	1	
602	3363083245	O-ring	1	
603	3363082505	Valve	1	А

Comments for Page: StartSelect - AutoStart or AutoStop

I = AutoStop setting

II = AutoStart setting (standard setting on delivery)

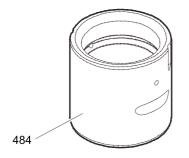
- A. Port bore in cylinder
- B. Wall of breaker box
- C. Plug of breaker box
- D. M 10 thread (both ends) for mounting

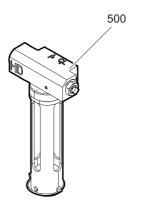
The position of the StartSelect unit is shown on the percussion unit illustrations.

(L)OCAL REMARKS

A | StartSelect

Refer to the DocMine web page for most up-to-date information. The printed information might be outdated. Mon Mar 09 12:35:00 UTC 2020 Mechanical Optional parts





MB 1200 s/n DEQ171128 -

Item	Part No.	Name	Qty	L
484	3363088665	Wear bush (bronze)	1	
500	3363117931	Automatic lubrication system HD	1	

Mechanical Tightening torques

NO EXPLODED VIEW AVAILABLE FOR THIS BOM

Refer to the DocMine web page for most up-to-date information. The printed information might be outdated. Mon Mar 09 12:35:01 UTC 2020

Item	Part No.	Name	Qty	L
22	-	Allen screw - 240 Nm (177 ft lbf)	-	А
24	-	Nut - 240 Nm (177 ft lbf)	-	A
38	-	Allen screw 85 Nm (63 ft lbf)	-	в
181	-	Filling valve - 130 Nm (96 ft lbf)	-	с
182	-	Threaded plug - 20 Nm (15 ft lbf)	-	D
191	-	Tensioning bolt -	-	E
314	-	Threaded plug - 300 Nm (221 ft lbf)	-	F
318	-	Threaded plug - 350 Nm (258 ft lbf)	-	G
322	-	Threaded plug - 100 Nm (74 ft lbf)	-	н
330	-	Non-return valve - 200 Nm (148 ft lbf)	-	1
554	-	Allen screw - 85 Nm (63 ft lbf)	-	J
561	-	Hydraulic hose oil line - 42 Nm (31 ft lbf)	-	к
562	-	Hydraulic hose grease line - 16 Nm (12 ft lbf)	-	L
564	-	Adapter - 55 Nm (41 ft lbf)	-	к
565	-	Adapter - 45 Nm (33 ft lbf)	-	к
566	-	Fitting - 55 Nm (41 ft lbf)	-	м
567	-	Fitting - 55 Nm (41 ft lbf)	-	м
568	-	Fitting - 45 Nm (33 ft lbf)	-	N
569	-	Fitting - 45 Nm (33 ft lbf)	-	N
587	-	Screw HATCON - 22 Nm (16 ft lbf)	-	0
601	-	Plug - 200 Nm (148 ft lbf)	-	Р

Comments for Page: Tightening torques

(L)OCAL REMARKS

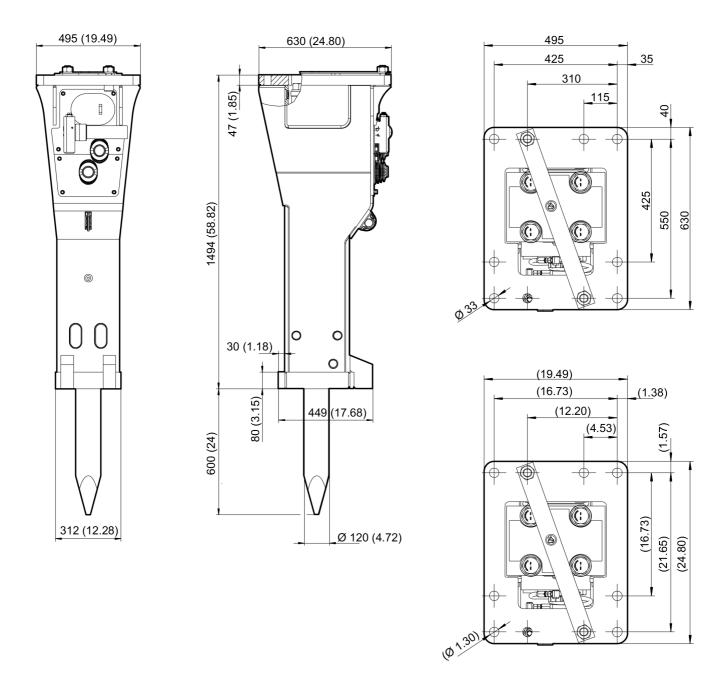
- C | Socket spanner size 22
- D | Allen key size 5
- E | Torque wrench or Power wrench size 55
- 1. Pretighten the tensioning bolts to 500 Nm (369 ft lbf), proceeding in a crosswise fashion,
- 2. then tighten each tensioning bolt through 120° (2 sides of hexagonal head) in a crosswise fashion,
- 3. finally tighten each tensioning bolt again through 120° (2 sides of hexagonal head) in a crosswise fashion.
- F | Allen key size 22
- G | Allen key size 24
- H | Allen key size 12
- I | Socket spanner size 41
- J | Allen key size 10
- K | Open-ended wrench size 19
- L | Open-ended wrench size 17

Refer to the DocMine web page for most up-to-date information. The printed information might be outdated. Mon Mar 09 12:35:01 UTC 2020

- M | Open-ended wrench size 19, 22
- N | Open-ended wrench size 17, 19, 22
- O | Security bit HATCON
- P | Allen key size 17

This page intentionally left blank

Mechanical Dimensions



Refer to the DocMine web page for most up-to-date information. The printed information might be outdated. Mon Mar 09 12:35:01 UTC 2020

This page intentionally left blank

Options / accessories Hydraulic hoses

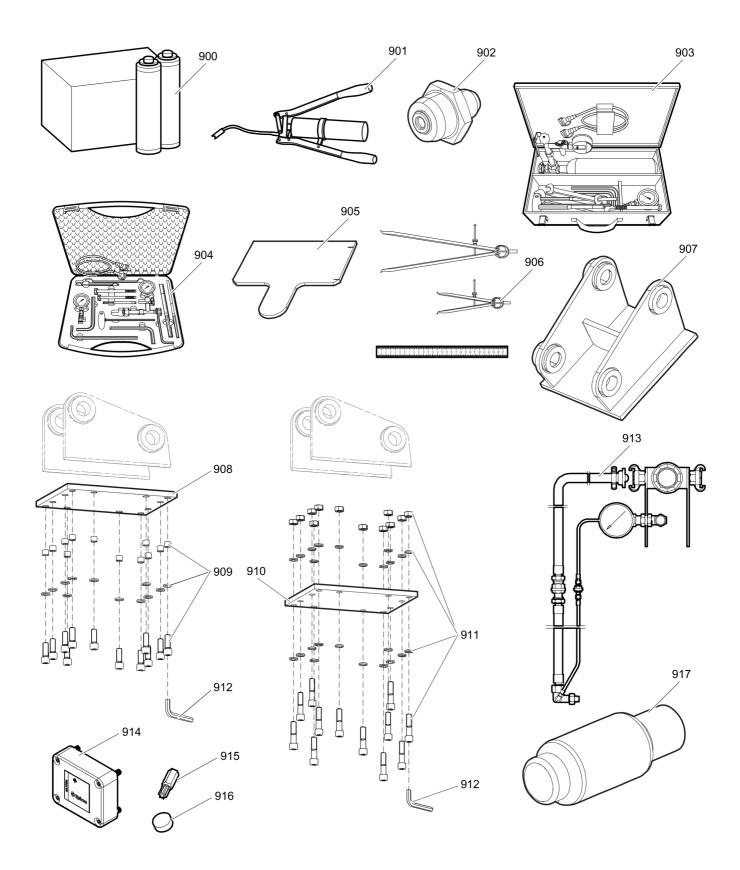
NO EXPLODED VIEW AVAILABLE FOR THIS BOM

Refer to the DocMine web page for most up-to-date information. The printed information might be outdated. Mon Mar 09 12:35:02 UTC 2020

MB 1200 s/n DEQ171128 -

Item	Part No.	Name	Qty	L
-	3360992340	Hydraulic hose, I.D. 25 (1"), both ends M42 x 2 conical seal 24°, length 2300 mm (91 in.)	2	
-	3361853859	Hydraulic hose, I.D. 25 (1"), both ends M42 x 2 conical seal 24°, length 2800 mm (110 in.)	2	

Options / accessories Optional equipment



Refer to the DocMine web page for most up-to-date information. The printed information might be outdated. Mon Mar 09 12:35:03 UTC 2020

DocMine

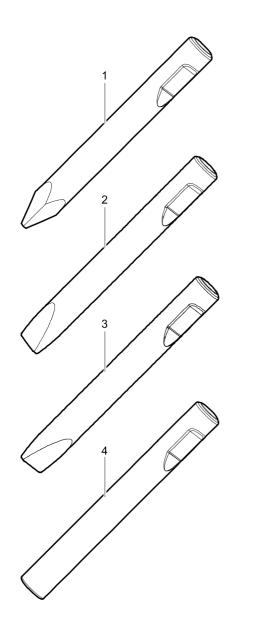
Item	Part No.	Name	Qty	L
900	3363122356	Bio chisel paste cartridge, 12 x 550 g (1.2 lbs)	1	
900	3363091200	Chisel paste cartridge, 12 x 500 g (1.1 lbs)	1	
901	3363034567	GREASE PUMP	1	
902	3360433774	Grease nipple	1	
903	3363089844	Maintenance and charging box with nitrogen cylinder, 2 I, 0.43 gal (0.53 US gal)	1	
904	3363094940	Maintenance and charging box without nitrogen cylinder	1	
905	3363068255	Test gauge lower wear bush	1	
906	3363094952	Inside callipers upper wear bush	1	
907		Adapter plate matching the carrier. Consult the authorized Customer Center/Dealer in your area.	1	
908	3363099799	Base plate with threaded inserts	1	
909	3363087303	Bolt kit	1	
910	3363100697	Base plate with through borings	1	
911	3363094575	Bolt kit	1	
912	3360209445	Allen key (22 mm)	1	
913	3363090531	Adapter kit for underwater applications	1	
914	3315442500	Retrofit kit HATCON	1	А
915	3315439105	Security bit HATCON	1	
916	3315439106	Magnet HATCON	1	
917	3363092977	Piston retainer	1	В

Comments for Page: Optional equipment

A | with item 915 and 916

B | Consult the authorized Customer Center/Dealer in your area.

Options / accessories Working tools ClassicLine

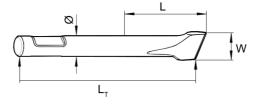


Ø=120 mm, L=600 mm, L₇=1080 mm, Wt=84.0 kg Ø=4.72 inch, L=24 inch, L₇=42.52 inch, Wt=185.2 lb

Ø=120 mm, W= 120mm, L=600 mm, L_T=1080 mm, Wt=87.0 kg Ø=4.72 inch, W=4.72 inch, L=24 inch, L_T=42.52 inch, Wt=191.8 lb

Ø=120 mm, W= 120mm, L=600 mm, L_=1080 mm, Wt=87.0 kg Ø=4.72 inch, W=4.72 inch, L=24 inch, L_=42.52 inch, Wt=191.8 lb

 $\ensuremath{\varnothing}=120$ mm, L=600 mm, L_{_T}=1080 mm, Wt=92.0 kg $\ensuremath{\varnothing}=4.72$ inch, L=24 inch, L_{_T}=42.52 inch, Wt=202.8 lb

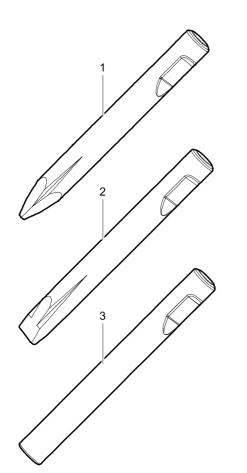


Refer to the DocMine web page for most up-to-date information. The printed information might be outdated. Mon Mar 09 12:35:04 UTC 2020

MB 1200 s/n DEQ171128 -

Item	Part No.	Name	Qty	L
1	3363119655	Moil point	1	
2	3363119656	Chisel (cross)	1	
3	3363119657	Chisel (parallel)	1	
4	3363119658	Blunt tool	1	

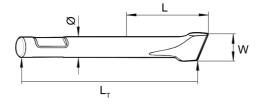
Options / accessories Working tools ProLine



 \varnothing =120 mm, L=670 mm, L__=1150 mm, Wt=89.0 kg \varnothing =4.72 inch, L=26 inch, L__=45.28 inch, Wt=196.2 lb

Ø=120 mm, W= 120mm, L=670 mm, L_=1150 mm, Wt=92.0 kg Ø=4.72 inch, W=4.72 inch, L=26 inch, L_=45.28 inch, Wt=202.8 lb

Ø=120 mm, L=670 mm, L_r=1150 mm, Wt=99.0 kg Ø=4.72 inch, L=26 inch, L_r=45.28 inch, Wt=218.3 lb



Refer to the DocMine web page for most up-to-date information. The printed information might be outdated. Mon Mar 09 12:35:04 UTC 2020

MB 1200 s/n DEQ171128 -

Item	Part No.	Name	Qty	L
1	3363118328	Moil point	1	
2	3363118334	Chisel (cross)	1	
3	3363103157	Blunt tool	1	

Any unauthorized use or copying of the contents or any part thereof is prohibited. This applies in particular to trademarks, model denominations, part numbers, and drawings.

